





Seductive style

Sensual lines, dynamic profile, sculpted sides and assertive presence. From the first look, CLIO attracts you with its dynamic and desirable style. With its tidy finishes, it combines modernity and robustness: C-shaped signature, full LED lighting, finely integrated chrome finishes, brilliantly showcased in the optional signature Valencia Orange metallic colour.









A perfect smart cockpit

On the interior, every detail counts. CLIO has undergone a revolution, offering quality materials and finishes. With its new high-tech, driver-orientated cockpit and sporty seats, enjoy a driving experience which will awaken your senses. Settle into the future at the wheel of CLIO and stay ahead with a large multimedia 9.3" touchscreen and 10" TFT Colour Driver Instrument Display*.





BOSE not available on MY22.

^{*} Standard on MY22 R.S. Line.





Driving pleasure and comfort on board

The CLIO offers a large choice of engines. With petrol and E-TECH powertrains available across all trim levels, CLIO achieves top-level performances whilst ensuring impressive fuel consumption.

Thanks to its dynamic chassis, and its direct and precise steering, no more boring roads!

The driver will not be the only one smiling on board: the suspension and soundproofing have been improved for everyone's comfort.



BOSE not available on MY22.



Renault CLIO R.S. Line: stand out through sportiness!

CLIO R.S. Line stands out with its sportiness, which it gets from its Renault Sport DNA. The exterior design sets the tone: sporty front bumper with F1 blade emblematic of R.S. Models, bee hive lower grille, Glossy Black insert on grille, 17 inch R.S. Line Diamond Cut Alloy wheels, rear underskirt with spoiler and oval chrome exhaust finisher. This unique personality is summed up by the R.S. Line badge on the front wings and boot door.

The cockpit confirms this sporty character with a carbon look enhanced by red contrast stitching: sport seats with strengthened side supports, perforated leather sport steering wheel with double diamond, aluminium pedal unit, dashboard and seat belts with a striking red line. The black ceiling and the driver-focused high-tech cockpit complete this resolutely sporty and technological atmosphere. Passion stimulated by every detail.









Stay connected... in total freedom!

At the heart of the cockpit, the EASY LINK system offers the largest screen in its category*. Perfectly integrated with the Renault EASY CONNECT universe, it all starts before you have even stepped inside. Thanks to the MY Renault smartphone application, you can plan your trips in advance and send your destination to the car.

Once on board, the EASY LINK system, compatible with Android Auto $^{\text{\tiny M+}}$ or Apple $^{\text{\tiny M}}$ CarPlay $^{\text{\tiny M+}}$, gives you access to all your multimedia content in the blink of an eye.

The onboard navigation delivers a huge amount of information in real time: traffic density, to incidents or service stations on your journey**. As simple and effective as Google Maps, all you need is two or three key words to search for your destination on the Google address search.

Thanks to the Auto-Update function, you can be sure that your system and TomTom mapping are automatically updated.

[†] Android Auto™ is a trademark of Google Inc. Apple CarPlay is a trademark of Apple Inc.

^{*9.3&}quot; screen standard on R.S. Line, 7" screen standard on Evolution & Techno.

^{**}Navigation standard on Evolution, Techno & R.S. Line.




CLIO E-TECH Hybrid


With its hybrid engine, CLIO E-TECH Hybrid offers you unprecedented driving pleasure. It combines acceleration, responsiveness and fuel economy whilst retaining the versatility and comfort of CLIO. In urban areas you can experience all-electric driving, synonymous with silence and fuel savings. On the road, thanks to its 145 hp, CLIO E-TECH hybrid brings confident acceleration and the pleasure of its instant responsiveness. E-TECH Hybrid is available on all trim levels.

On board, find all the advantages of CLIO, the benchmark in its category: large connected screens, maximum safety and ultra-modern driving aids.

With the benefits of E-TECH Hybrid technology: comfort of the E-TECH automatic transmission, EV button for 100% electric driving, customisation of the MULTI - SENSE driving modes.







Renault EASY DRIVE


The innovative technologies on board CLIO are with you every second for a simplified drive.


1. Cruise Control / Speed Limiter

Set your speed or your maximum speed. Steering wheel controls allow you to set parameters in a few instants.

2. Renault LED Pure Vision

CLIO is equipped with powerful Full LED Pure Vision headlights across the range. As well as automatic main beam headlight activation for better visibility.





On-board intelligence

CLIO has the most modern technologies, providing you with optimal safety.

3. Traffic Sign Recognition[†]

CLIO informs you via the dashboard of speed limits using a camera which recognises road signs.

† It is your responsibility to stay alert, drive safely and be in control of the vehicle at all times. Driver assist features have speed and other limitations and should not be relied on. For more information, please refer to the owner's manual or contact your local dealer.



Colours















	Glacier White (369)	Diamond Black (GNE)	Valencia Orange (EQB)	Flame Red (NNP)	Iron Blue (RQH)	Shadow Grey (KQG)	Mercury (D69)
Evolution	FOC	0	0	0	0	0	0
Techno	FOC	0	0	0	0	0	0
R.S. Line	FOC	0	0	0	0	0	0

FOC = free of charge O = Optional

Every effort has been made to ensure that the information, descriptions, and images were correct at the time of publication however images may not always reflect the exact version selected. It should be noted that limitations on screen do not permit the subtle paintwork shades on this page to be shown with absolute accuracy.

EVOLUTION





16" Philia Diamond Cut Alloy with Black inserts



Black cloth upholstery with headrest and sides

Exterior

- 16" Philia Diamond Cut Alloy
- · Back wing mirrors
- Body coloured door handles
- LED daytime running lights

Interior

- Chrome trim on steering wheel, gear lever and side vents
- Black cloth upholstery with headrest and sides

Safety

- 6 airbags, including side curtain airbags
- Hill Start Assist (HSA)
- Lane Keep Assist and Lane Departure Warning
- Traffic Sign Recognition (TSR)
- Cruise control and speed limiter
- Tyre Pressure Warning Light
- ISOFIX child seat fixing points on rear outermost seats

Comfort and Convenience

- Climate control Air Conditioning
- Renault EASY CONNECT: multimedia and services
- Rear parking sensors
- Hands Free key card
- 7" EASY LINK touchscreen with Navigation: 4x20W amplifier +FM DAB double turner, sound auditorium, 2xUSB, 1x Jack / Bluetooth, smartphone integration plus: Apple CarPlay / Android Auto
- Wireless Phone Charger
- One Touch front and rear electric windows
- 7" TFT Colour Driver Information Display
- 2 x luggage nets in the boot

E-TECH Standard Equipment

• EV Mode selector

TECHNO





17" Viva Stella Diamond Cut Alloy with Grey inserts



Black 3D fabric and velvet upholstery

Additional equipment to Evolution

Exterior

- 17" Viva Stella Diamond Cut Alloy with Grey inserts
- Chrome exhaust pipe
- LED roof lights + black headlining
- Chrome front grill
- Front LED Fog Lamps
- Tinted rear windows
- Shark fin antenna

Interior

- Vision grey interior detailing to dashboard and door panels
- Black and Anthracite striped seat upholstery

Comfort and Convenience

- Rear Electric windows
- Front parking sensors and Rear View Camera
- Automatic wipers
- Passenger seat height adjustment
- Front centre armrest
- MULTI-SENSE including ambient lighting and selectable drive modes

R.S. LINE





17" R.S. Line Diamond Cut Alloy with Black inserts



R.S. Line black and red striped fabric upholstery

Additional equipment to Techno

Exterior

- 17" R.S. Line Diamond Cut alloy with Grey inserts
- Specific front bumper with F1 blade painted Gun Metal Grey and bee hive lower grille
- Chrome badges on front wings and boot lid, with R.S. Line signature
- Gun Metal Grey lower door protectors
- Gun Metal Grey rear spoiler
- Oval chrome exhaust finisher**
- Shark fin antenna
- Tinted side windows

Interior

- Leather steering wheel, with perforated leather, R.S. signature, grey and red contrast stitching
- Leather gear lever and hand brake with grey and red contrast stitching
- Sporty aluminium pedal set
- Black seat belts with red border
- Dark Interior Roof Lining
- Horizontal dashboard display, lined with soft material with Carbon motif
- Front and rear door inserts in soft Carbon materials
- Black front and rear door armrests with grey and red contrast stitching
- R.S. Line Red on the air vent
- R.S. Line upholstery, black / red striped fabric, red contrast stitching

Comfort and Convenience

- Rear & Front sensors
- 9.3" EASY LINK touchscreen with Navigation: 4x20W amplifier +FM DAB double turner, sound auditorium, 2xUSB, 1x Jack / Bluetooth[®], smartphone integration plus: Apple CarPlay™ / Android Auto™
- 10" TFT Colour Driver Information Display

^{*}Vehicle specification, price, technical features and consumption figures may vary for any new factory orders due to new models being launched. Please speak to your local dealer for more information prior to placing an order.

^{**} Not available on E-TECH versions

LUTECIA HYBRID





17" Viva Stella Diamond Cut Alloy with Brass Cut Designer Wheels



Exclusive Lutecia upholstery in anthracite grey fabric made from organically sourced TencelTM



Exterior

- Diamond Black metallic paint
- 17" Viva Stella Diamond Cut Alloys with brass detailing
- Exterior Brass pack: brass trim on front air deflectors, with lower door protection and rear bumper skirt, brass star grill
- Exclusive upholstery in anthracite grey fabric made from organically sourced Tencel™
- Brass colour accent on air vent line
- Shark fin antenna
- Extra-tinted rear windows

Interior

- Heated, leather steering wheel
- Heated seats
- Electronic parking brake with auto-hold
- Front and rear electric windows
- Automatic climate control
- Driver's seat height adjustment

Comfort and Convenience


- 9.3" EASY LINK touchscreen with Navigation and smartphone integration
- MULTISENSE including ambient lighting and selectable drive modes
- Front and rear parking sensors; rear view camera
- Auto-dimming rear-view mirror
- ABS with emergency brake assist
- Lane departure warning, lane keep assist, Traffic sign recognition
- Blind spot warning
- 7" Driver information display (TFT)
- Adaptive cruise control
- Hill start assist



Upholstery







Wheel Trims*



16" Philia Diamond Cut Alloy with Black inserts



17" Viva Stella Diamond Cut Alloy with Black inserts



17" R.S.Line Diamond Cut Alloy with Black inserts

	16" Philia Diamond Cut Alloy with Black inserts	17" Viva Stella Diamond Cut Alloy with Black inserts	17" R.S. Line Diamond Cut Alloy with Black inserts
Evolution	•	-	-
Techno	-	•	-
R.S. Line	-	-	•
			-

●= Standard (therefore no cost) -= Not available

Accessories

Experience your CLIO to the max with our range of accessories.

- 1. Underbody Welcome Light*. Don't get lost again in a poorly lit car park. CLIO lights up automatically when you either approach it or simply press a button on your key.
- 2. Shark Antenna*. Add a sporty touch with the Shark Antenna, perfectly integrated in to the shape of your CLIO. Compatible with digital audio broadcasts (DAB).
- **3. Easy Flex All-in-one Boot Liner.** Essential for protecting the boot of your CLIO and transporting larger objects. Folds and unfolds easily, adapting to the rear seat position. When fully extended, it covers the whole load space. Multi-purpose and practical for both everyday use and also leisure activities.
- **4. Kenwood Dashcam.** For your safety, the on-board camera automatically starts recording as soon as the vehicle ignition is switched on.
- **5. Illuminated Door Sills**.** An elegant and modern touch every time you open the doors of your CLIO. Finished with the CLIO logo, these stainless steel and aluminium finished door sills also protect your vehicle's doors from damage.
- *These accessories require registration of the vehicle before fitment.
- **Also available in a non-illuminated version.

Some accessories require the vehicle to be registered before fitment. Your selected dealer will be able to offer further advice on this and provide you with a quote for fitment for vehicles already in dealer stock. Accessories are fitted post production and may have an impact on WLTP fuel (actual) consumption and CO_2 figures.

For more information and additional accessories, consult the CLIO accessories brochure. For prices, please refer to Renault Car Price Guide









4.



Equipment and options#

Part		Evolution	Techno	R.S. Line	Lutecia
10 Philip Diament Cut Allay 10	FYTEDIOD STVI ING				
17 Wes designation and carbon with four floragithatic inverts'		•			
17 Was Distanced Cuit Ruley with Diseas of Designer Wheels	•		•		-
The St. Brancher in Arking					•
Section Sect			-	•	<u>.</u>
Section reach before formers		•	•		•
Citation real and inflores and control inflores and control inflored real and inflores and control inflored real and inflored and inflored and and inflored and	•	•			•
Chame and window ammand			•	•	•
Titter face and real reason windows and tallgate		-	•	•	
Charme Incident invest and incident side discovers with Clic embessing	Tinted rear windows	•	•	-	-
Can Metal Josh Invest an lower side doars with Cilio embossing	Extra-tinted rear windows and tailgate	-	-	•	•
Samps solor - Solor y color will Samps solor - Solor - Solor y color will Samps solor - Solor	Chrome look insert on lower side doors with Clio embossing	-	-	-	•
Near spoint prilities froming till in terms from grilling in the form to the first from the firs	Gun Metal look insert on lower side doors with Clio embossing	-	-	•	-
Brass From gill As Line Deterror: RS, Line bedging, sports front bumpes, sports lower grill, side RS, marker chome, guin metal grey sport rear BS, Line Deterror: RS, Line bedging, sports front bumpes, sports lower grill, side RS, marker chome, guin metal grey sport rear Lower workshulder gripe FLEF GR Rattery, logical and with ETEG Hyphid versions) FLEF GR Rattery, logical and with ETEG Hyphid versions) FLEF GR Rattery (sports) FLEF GR Rattery (spor	Bumpers - body coloured	•	•	•	•
Stank Fin Aisernane	Rear spoiler - body coloured	•	•	•	•
S. Line batterior if S. Line batterior in such as at page 	Brass front grill	-	-	-	•
Starting to whith chrome noval admands gibps	Shark Fin Antenna	-	•	•	•
Competing the part of the pa		-	-	•	-
F.T.ECT later by Itane dard with F.T.ECT lighted versions					
Wing minrementanium manual fidding					
Sergio destal and door panels Synthetic leather steering wheel					•
Black stade panel personalisation with contouring INTERIOR STYLING Synthetic leathers steering wheel 1	· · · · · · · · · · · · · · · · · · ·				•
Synthetic leather steering wheel					
Synthetic leather steering wheel - Leather steering wheel - Ceather s	· · ·	-	-		
Leather steering wheel					
Heated leather steering wheel Seak cloth upholistery with headrest and sides Slack Colt upholistery with theadrest and sides Slack Colt upholistery with planter upholistery Slack Display (a stripped above (upholistery) Slack Display (upholistery) with plus stitching Slack Display (upholistery) with plus stitching (upholister) with plus stitching (u					
Black of thur photstery with headrest and sides	-				
Black 3D fahric and welvet upholstery or doors, lower part of dash and around gear stick					
Vision grey interior detail : light grey on doors, lower part of dash and around gear stick					
R.S. Line Interior roof Lining Als Interior Roof Roof Roof Roof Roof Roof Roof Ro					
Grey fabric upholstery with blue stitching					
Dark Interior roof Lining					
Exclusive Lutedia upholstey in anthracite grey fabric made from organically sourced Tencel™ R. S. Line Interior trim including airvent stripe and gearshifter with red stiching. RS branded top grain leather steering wheel, front décor strip in red, Dark roof lining & Aluminimum pedal set ***********************************					
R.S. Line Interior trim including airvent stripe and gearshifter with red stiching, RS branded top grain leather steering wheel, front décor strip in red, Dark roof lining 6 Aluminimum pedal set ***PRIVING AND CONTROLS** ABS with EBA (Emergency Brake Assist) LDW (Lane departure warning) LEM (Lane depa				<u> </u>	
Front decor strip in red, Dark roof lining & Aluminimum pedal set PORVING AND CONTROLS					•
DRIVING AND CONTROLS ABS with EBA (Emergency Brake Assist) ● <t< td=""><td></td><td>-</td><td>-</td><td>•</td><td>•</td></t<>		-	-	•	•
ABS with EBA (Emergency Brake Assist) •					
LDW (Lane keep assist) LKA (Lane keep assist) Emergency call system TSR (Traffic Sign Recognition) TSR (Traffic Sign Recognition) Cruise control and speed limiter Full LED Front and rear headlamps intergrating daytime running lights at the front and at the rear Full C-shape LED front and rear signature lighting LED Front fog lights LED Front fog lights ECO mode driving function ECO mode driving function ECO (mode driving function) ECO (mode driving function) ECO (mode prevention) ECO (mode prevention) ECO (met speed prevention) ECO (met sp		•	•		
LKA (Lane keep assist) Emergency call system STR (Traffic Sign Recognition) TSR (Traffic Sign Recognition) TSR (Traffic Sign Recognition) Full LED front and rear headlamps intergrating daytime running lights at the front and the rear Full LED front and rear signature lighting Full C-shape LED front fog lights Full C-shape LED front and rear signature lighting Full C-shape LED front fog lights Full C-shape LED front and rear signature lighting Full C-shape LED front and rear headlamps intergrating daytime running lights at the front and at the rear Full C-shape LED front and rear headlamps intergrating daytime running lights at the front and the rear Full C-shape LED front and rear headlamps intergrating daytime running lights at the front and the rear Full C-shape LED front and rear headlamps intergrating daytime running light and the rear Full C-shape LED front and speed in the running light at the front and speed in the running light and speed in the running					
Emergency call system • • • • • • • • • • • • • • • • • • •	, , ,				
TSR (Traffic Sign Recognition) Cruise control and speed limiter Full LED front and rear headlamps integrating daytime running lights at the front and the rear Full LED front and rear signature lighting Full Cshape LED for the Signature Lighting Full Cshape LED front and rear signature lighting Full Cshape LED front and rear signature lighting Full Cshape LED front and rear signature lighting Full Cshape LED for the Signature Lighting Full Cshape L					
Cruise control and speed limiter Full LED front and rear headlamps intergrating daytime running lights at the front and the rear Full C-shape LED front and rear signature lighting Full C-shape LED front and rear signature l					
Full LED front and rear headlamps intergrating daytime running lights at the front and at the rear Full C-shape LED front and rear signature lighting LED roof lights + black headlining LED Fornt fog lights LED Front fog					
Full C-shape LED front and rear signature lighting LED roof lights + black headlining LED Front fog lights Rear fog light ECO mode driving function ECO (Electronic Stability Control) ECT (Electronic Traction Control) Over speed prevention Distance warning alert Gear change indicator HAS (Hill Start Assist) Hands free keycard with push button, Start / Stop function					
LED roof lights + black headlining - • • • • • • • • • • • • • • • • • •					-
LED Front fog lights - • • • • • • • • • • • • • • • • • •		-	•	•	•
Rear fog light ECO mode driving function ESC (Electronic Stability Control) ETC (Electronic Traction Control) Over speed prevention Distance warning alert Gear change indicator HSA (Hill Start Assist) Hands free keycard with push button, Start / Stop function		-	•	•	•
ECO mode driving function		•			
ESC (Electronic Stability Control) ETC (Electronic Traction Control) Over speed prevention Distance warning alert Gear change indicator HSA (Hill Start Assist) Hands free keycard with push button, Start / Stop function					
ETC (Electronic Traction Control) Over speed prevention Distance warning alert Gear change indicator HSA (Hill Start Assist) Hands free keycard with push button, Start / Stop function	· · · · · · · · · · · · · · · · · · ·				
Over speed prevention	· · · · · · · · · · · · · · · · · · ·				
Distance warning alert Gear change indicator HSA (Hill Start Assist) Hands free keycard with push button, Start / Stop function					
Gear change indicator HSA (Hill Start Assist) Hands free keycard with push button, Start / Stop function Hands free keycard with push button, Start / Stop function					-
HSA (Hill Start Assist) Hands free keycard with push button, Start / Stop function • • • • • • • • • • • • • • • • • • •					
Hands free keycard with push button, Start / Stop function • • • •			•	•	•
			•	•	•
mp compater	Trip Computer	•	•	•	•

	Evolution	Techno	R.S. Line	Lutecia
Variable assistance electric power steering	•	•	•	•
Auto lighting and rain sensing wipers	•	•	•	•
outomatic headlights	-	•	•	•
Rear windscreen wiper	•	•	•	•
/ariable speed on front windscreen wipers	•	•	•	•
COMFORT AND CONVENIENCE				
Manual air conditioning	•		-	-
Automatic climate control	-	•	•	•
Driver's seat height adjustment	•	•	•	•
leated seats	-	-	-	•
Electronic parking brake with auto hold	-	•	•	•
ront electric windows	•	•	•	•
tear electric windows		•	•	•
rear headrests	•	•	•	•
leight and reach adjustable steering wheel	•	•	•	•
ear seats - 60:40 split and fixed base	•	•	•	•
2L front glovebox	•	•	•	•
uggage nets in the boot	•	•	•	•
OMMUNICATION AND ON-BOARD TECHNOLOGY				
2V socket	•	•	•	•
" EASY LINK touchscreen with DAB, Bluetooth, Apple CarPlay / Android Auto (without Navigation)	-	-	-	
" EASY LINK touchscreen with Navigation: 4x20W amplifier +FM DAB double turner, sound auditorium, 2xUSB, 1x Jack / luetooth, smartphone integration plus: Apple Carplay / Android Auto	•	•	-	-
.3" EASY LINK touchscreen with Navigation: 4x20W amplifier +FM DAB double turner, sound auditorium, 2xUSB, 1x Jack / luetooth, smartphone integration plus: Apple Carplay / Android Auto	-	-	•	•
IULTI-SENSE including ambient lighting and selectable drive modes	-	•	•	•
ront parking sensors	-	•	•	•
lear parking sensors	•	•	•	•
ear view camera	-	•	•	•
uto dimming rear view mirror	-	•	•	•
.2" TFT Colour Instrument Display (without chrome)	•	-	-	
"TFT Colour Instrument Display	•	•	-	•
0" TFT driver display	-	-	•	
Vireless Phone Charger	•	•	•	•
SAFETY AND SECURITY				
pare wheel [†]	0	0	0	0
irbag deactivation - front and side, drivers and passengers	•	•	•	•
eadlocking and locking fuel cap	•	•	•	•
daptive Cruise Control with Detector	-	-	-	•
lind Spot Warning	-	-	-	•
entral door locking	•	•	•	•
river and passenger front, side, head and curtain airbags	•	•	•	•
river height adjustable seat belt	•	•	•	•
ront and rear seatbelt warning sound	•	•	•	•
OFIX child seat fixing points on rear outermost seats	•	•	•	•
AID (Renault Anti Intruder Device) automatic door locking	•	•	•	•
ear door and window child locking function (front driver door control panel)	•	•	•	•
emote central locking	•	•	•	•
yre inflation kit	•	•	•	•
yre Pressure Warning Light	•	•	•	•
ront driver window with one touch facility and anti-pinch function	•	•	•	•

^{• =} Standard; o = Optional; - = Not available. †Comes in full size on all petrol cars and space saver size on all hybrid cars. OThe 17" Viva Stella Diamond cut Alloy with Black insets are free of charge on Techno only. *Not available on E-TECH versions

Key information[^]

For prices, please refer to the Renault Car Price Guide available at your local dealer and on www.renault.co.uk

VERSIONS	WLTP CO₂ (g/km)*	Combined fuel consumption (mpg)*	НР	Benefit in kind [†]	Insurance group
Evolution TCe 90	119	54.3	90	28%	14E
Evolution E-TECH Hybrid 145 Auto	96	64.2	145	24%	18A
Techno TCe 90	119	53.3	90	28%	14E
Techno E-TECH Hybrid 145 Auto	96	64.2	145	24%	18A
R.S. Line TCe 90	120	53.3	90	29%	10E
R.S. Line E-TECH Hybrid 145 Auto	97	62.8	145	24%	12E

*WLTP figures shown are for comparability purposes. Actual real world driving results may vary depending on factors such as weather conditions, driving styles, vehicle load or any accessories fitted after registration. †Renault UK Limited does not offer tax advice and recommends that all Company Car Drivers consult their own accountant with regards to their particular tax position. Benefit in kind figures from 1st April 2021. Model availability correct at time of publishing. For further information regarding vehicle availability please consult with dealer.

OPTIONS	Evolution	Techno	R.S. Line
Non Metallic Paint: Glacier White	•	•	•
Metallic Paint: Diamond Black, Mercury, Titanium Grey	0	0	0
Renault i.d Metallic Paint: Iron Blue, Orange Valencia, Blue Celadon, Flame Red, Quartz white	0	0	0
Spare Wheel†	0	0	0

^{• =} Standard; o = Optional; - = Not available. †Comes in full size on all petrol cars and space saver size on all hybrid cars

EASYLIFE SERVICE PLAN

EasyLife Service Plan

3 Years / 30,000 miles

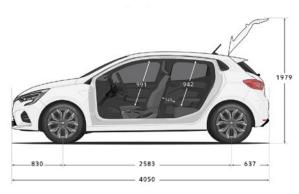
4 Years / 40,000 miles

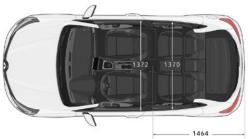
One off* and monthly** payment options available

*The EasyLife Service Plan offer is available for all retail vehicles and valid at participating dealers only or Renault.co.uk and can be purchased up to 12 months after registration or before the first service (whichever is sooner). Vehicles must be ordered between 01 April 2022 to 30 June 2022 and registered to 30 September 2022. **The EasyLife Service Plan is available for eligible retail vehicles on a 36 or 48 monthly payment option and are only available at point of signing a finance agreement provided by Renault Finance. Rivers Office Park, Denham Way, Rickmansworth, WD3 9YS. Guarantees and indemnities may be required. You must be a UK resident (excluding the Channel Islands) and over the 18 to apply for finance. Terms & Conditions apply.

The Renault Service plan covers the manufacturer's minimum maintenance programme requirements for the term of the Service Plan purchased (refer to the Warranty and Service sheet in the Handover Document wallet for details). The plan ends when you reach the age or mileage limit (whichever comes first). Services must be carried out in line with the manufacturer's minimum maintenance programme requirements and servicing intervals within +/-1 month or 1,000 miles of the service interval and can only be carried out at a Renault Approved outlet. Service plans do not cover wear and tear items such as (but not limited to) tyres, wiper blades or brakes. For Service plan full Terms & Conditions visit www.renault.co.uk/owners. Cannot be part exchanged, refunded or transferred. All prices quoted are MRRP.

Dimension diagrams









		DRAV		

Α	Wheelbase	2,583
В	Overall length	4,050
С	Front overhang	830
D	Rear overhang	637
E	Front track	1,556
F	Rear track	1,542
G	Overall width with/without door mirrors	1,836 / 2,058
н	Unladen height/with longitudinal roof bars	1,607/1,613
H1	Height with tailgate open (unladen)	1,979
J	Unladen boot sill height	761
K	Ground clearance	200
L	Knee room in 2 nd row	220
М	Front elbow width	1,480
M1	Rear elbow width	1,455
P	Headroom at 14° in 1st row (front seats)	905
P1	Headroom at 14° in 2 nd row (rear seats)	910
Υ	Interior width between wheel arches	1,099
Z	Max. loading length bench seat folded up/down	864/1,620
R/R1	Angles of front/rear bumpers in degrees	18/28

BOOT VOLUME (Litres)

Boot volume (petrol/hybrid)	391/301
Boot volume with rear bench seat folded (petrol)	1,069

Technical Specification[†]

ENGINE	TCe 90	E-TECH Hybrid 145
Emission standard	EU6D-FULL	EU6D-FULL
Protocole	WLTP	WLTP
ngine Code	H4Dt xxx /	H4M C6 / MU
nduction Capacity (cc)	999	1598
Bore x Stroke	72.2x81.3	78 x 83,6
lo of Cylinders/Valves	3/12	4X16
Maximum Power - kw ISO (hp DIN) at rpm	67 Kw / 5000 rpm	67(91) at 5600rpm^
Maximum torque - Nm ISO (mkg DIN) at rpm	160 Nm / 3750 rpm	Petrol engine: 144 at 3200 rpm Electric motor: 205
njection Type	Turbo with Waste Gate Electric	Multipoint indirect
uel Type	Unleaded petrol	Petrol Hybrid (HEV)
atalytic Converter	Yes	Yes
top and Start	Yes	Yes
attery type (HEV only)		Lithium-ion (68 cells)
attery voltage (HEV only)	N/A	230V
apacity (kWh) (HEV only)		1.2 kWh
GEARBOX		
lumber of Forward Gears	6	6
Manual / Automatic	Manual	Automatic
STEERING		
Power Assisted	Electric power steering	Electric power steering
urning Circle between kerbs/walls m	10,42	10,42
lumber of steering wheel turns with standard tyres	2,7	2,7
NHEELS / TYRES		
yres (16" wheels)	195 / 55 R 16 (87) H	195 / 55 R 16 (87) H
Tyres (17" wheels)	205 / 45 R 17 (88) H	205 / 45 R 17 (88) H
BRAKING SYSTEM		
Anti-locking Braking Systems (ABS)	Standard	Standard
lectronic Brake Distribution (EBD)	Standard	Standard
ront: Ventilated Discs (mm) / width (mm)	280x24(15")/ 258x22(16"/17")	280 /24 (17")
Rear: Drum (T) / Discs (DP) Ø (mm) - width (mm)	Brake drum/ 260 - 8	Brake drum/ 260 - 8
PERFORMANCE		
Maximum Speed mph (kph)	112 mph (180 kph)	112 (180)
)- 62 mph in seconds (0-100 km/h)	12.20	9.9
.00 m D.A. (s)	18.60	17.5
000 m D.A. (s)	33.80	31.0
FUEL CONSUMPTION AND EMISSIONS*		
CO ₂ WLTP (g/km)	118 - 121	99-100
Combined (mpg)	53.3 - 54.4	62.8 - 64.2
Combined (L/100 km)	5.2 - 5.3	4.4 - 4.5
FUEL TANK CAPACITY		
uel Tank Capacity - Gallons (l)	11 (42)	10 (39)
WEIGHT		
Kerb Weight (Excluding Driver) (kg)	1174	1323
Payload (kg)	435/527	435-520
Gross Vehicle Weight (kg)	1609	1758
ross Train Weight (kg)	2509	2658
Maximum Towing Weight Braked - Driver Only (kg)	900	900
Maximum Towing Weight Unbraked - Driver Only (kg)	575	655
SERVICING INTERVALS		
ervice intervals		

^{*}Subject to final homologation ATotal powertrain output which includes the petrol engine and the two electric motors combined
*WLTP figures shown are for comparability purposes; only compare figures with vehicles tested to the same technical procedures. Actual real world driving results may vary depending on factors such as weather conditions, driving styles, vehicle load or any accessories fitted after registration. Please visit renault.co.uk/configure for WLTP figures for any selected options. † Vehicle specification, price, technical features and consumption figures may vary for any new factory orders due to new models being launched. Please speak to your local dealer for more information prior to placing an order.

Renault Services

5 Years Warranty

Your Renault car is covered by a warranty package for up to 5 years from date of first registration with unlimited mileage during the first 24 months, then limited to a total of 100,000 miles or 5 years, whichever comes first. Your Renault Dealer is able to repair or replace without charge, parts that are found to have a material or assembly defect that is recognised by Renault. The paintwork warranty runs for 3 years and the anticorrosion warranty for 12 years.

3 Years Roadside Assistance

Should you need it, we'll provide emergency roadside repairs or tow you to the nearest Renault Dealer. This service is available 24 hours a day and is provided for 36 months from the date of first registration (unlimited mileage for first 24 months, then limited to a total of 60,000 miles or 3 years, whichever comes first). Assistance is provided within the UK & Northern Ireland only at roadside, home and includes national recovery and onward travel. Renault Assistance applies to mechanical or electrical defects which are covered by warranty.

For Renault Assistance Terms and Conditions please visit www. renault.co.uk/assistance

EasyLife Service Plan

Renault's EasyLife Service Plan is the ultimate package to provide care free servicing for the first 3 years or 30,000 miles (which ever is sooner). It really is the hassle free way to take care of our Renault and benefits from:

- Inflation Proof Servicing You know exactly what you'll pay and there are no hidden costs
- Peace of Mind No matter where life takes you, we'll be there in over 5000 workshops across Europe
- Renault Expertise & Quality Our highly trained technicians know your Renault inside out

The EasyLife Service Plan contains Renault services in-line with the manufacturer's service schedule, plus comes with a complimentary vehicle health check to ensure your Renault is in the best condition possible.

EasyLife servicing and warranty enhancements also available. Refer to the Price Guide for more details.

One off* and monthly** payment options available.

Finance options***

There are a wide variety of ways in which the purchase of a new vehicle can be financed. Renault Finance offers all of them, so whether you're a fleet buyer or private buyer, Renault Finance is ideally placed to tell you which plan or combination of plans best suits your needs and circumstances.

Renault car insurance¹

A car as well designed as your Renault deserves an insurance policy to match. Renault Insurance has been specifically created to provide superb protection for you and your car. Unlike most other UK insurers, in the event of an accident, Renault Insurance will have your Renault repaired at a Renault Approved Bodyshop using only Renault approved parts and approved repair methods. This maintains your Renault's safety rating, protects its resale value and preserves its Renault warranty'. Renault Insurance also offers a courtesy car for the duration of a repair at a Renault Approved Bodyshop.

Renault car insurance: 0330 102 7794†
www.renaultcarinsurance.co.uk

Lines are open Mon - Thurs 8.30am - 7pm, Fri 9am - 6pm, Sat 9am - 5pm

Renault iCare

Is an innovative Service, Maintenance & Repair product that supplies Business customers with a fully supported, managed hassle free service and maintenance package.

Renault iCare is a "Pay-As-You-Go" product that insures your vehicle is maintained by Renault technical experts when work is required.

iCare provides the following benefits:

- Full Service, Maintenance & Repair cover in the Renault Dealer Network
- Tyres can be included within the contract at an additional fixed cost
- Ancillary equipment can also be included (at an additional fixed monthly cost)
- Excludes: Damage/Neglect/Abuse/Glass & Bulbs

- · A fixed, pre agreed pence per mile rate
- No excess mileage charges at the end of the contract
- · No pooled mileage administration
- · Minimalise downtime

For more information and to obtain a quote based on your requirements, please speak to your local Renault Business dealer or visit www.renault.co.uk/icare

Customer Relations

Renault knows the value of communicating with its customers and we have established effective ways to keep in touch with you. If after speaking to your local Renault dealership you are not completely satisfied, please contact the Renault UK Customer Relations Team on 0344 3350000† (Mon-Fri 8.00am to 6.00pm. Closed on Bank Holidays. Live Chat Mon-Fri 8.00am to 9.00pm). You can also visit our website www.renault.co.uk or write to us at: Renault UK Ltd, The Rivers Office Park, Denham Way, Maple Cross, Rickmansworth, Hertfordshire, WD3 9YS.



